

Made in Japan by Canycom Superior Japanese Engineering



TABLE OF CONTENTS

2-5	Core Features
6-7	Model CM1401H
8-9	Model CMX1402H
10-11	Model CMX1808
12-13	Model CMX2106
14	Accessories
15	Warranty
16	Model Matrix

All Razorback equipment is manufactured in Japan by Canycom and available in both 2WD & 4WD options. All models are certified with relevant CE approval.

The Razorback lawn and vegetation mower is a sure-footed beast, thriving in Australia's most formidable areas by eliminating any noxious weeds that dare to stand in its path, and taking you places that would destroy normal mowing equipment.

WANT MORE?

For more information including videos, FAQ's, specifications, or to request a demo, please visit our website: www.therazorback.com.au

001Razorback
f razorbackbrushcutters



Rock Solid Engineering SHAFT DRIVE and HIROSAKI BLADES

The Razorback shaft drive is shared across all models, allowing direct transfer of horsepower to the cutter deck through a PTO shaft. This is the most efficient and effective way of getting power to the blades. Shaft drive is stronger and more reliable than belt drive units, because it eliminates the frustration of having to replace expensive belts, which commonly break in extreme cutting conditions. The shaft drive is a more advanced design and will save you money in the long run.

Razorback blades are composed of special steel known as Hirosaki steel, which is manufactured with special techniques that give it similar properties to Damascus steel.

These techniques involve the metal being folded, forged, tempered and quenched repeatedly, to achieve a special linear grain for which the Samurai Swords gain their legendary ability to cut hard materials while causing little damage to the blade. The techniques used to produce the traditional Samurai Sword have evolved over centuries and have enabled the Japanese to manufacture steel with incredible properties. These special Hirosaki blades are amazingly tough on impact with timber and rock material, but can still be sharpened without specialist tools.



Make ride on mowing and brush cutting even easier with this unique patented blade replacement system.

No tools are necessary. Anyone can change the blades with ease in the field.

Tool-less blade change only available on CMX1808 & CMX2106

Easy Tool-less Blade Change



Shaft Drive - Gets all the power to the blades



Tough Shaft Driven Gearbox



3

The Razorback Mowers have NO DECK BELTS! This means you can take the Razorback to its fullest capacity and explore extreme areas, without the fear of breaking a belt.

THE ULTIMATE 4WD LAWN AND VEGETATION MOWER



Powerful & Efficient 4WD SYSTEM

The Razorback features a tough 4WD system that is unique in its design and quality, and sets this vegetation mower apart from all other mowers.

You can switch from 2WD to 4WD, and depending on the ground conditions, engage the rear diff-lock. Operators will use the 4WD when negotiating steep slopes and engage the diff-lock for extreme undulating terrain. The drive train has a high and low range to best adjust your ground speed to your cutting conditions. This allows you to travel at maximum speed for open flat ground, or use low range to gear down for ultimate power to the 4WD system.

***All models (excluding CM1401H) come standard with the 4WD system.

HIGH/LOW RANGE

Tough 4WD system



Dual range final drive



Tough, double expanding brakes



Easily accessible controls



sk for a VD todav

MECHANICAL 4WD



5

CIVILLO 11 2WD, STURDY FRAME AND DURABLE CONSTRUCTION, VENTURE INTO THICK SCRUB AND MUDDY GROUNDS

The CM1401H Razorback is an All Terrain mower that is worthy of more than a sideways glance. With a low centre of gravity and the ability to cut through heavy brush, this machine can go places most of its contemporaries cannot. The selectable diff lock, high and low ratio gearbox and the shaft driven cutting platform means this 2WD mower can cope with tough undergrowth that would kill a normal mower. The Honda engine gives you an added sense of reliability. So, if you're looking for a mower that will stay upright on slopes and won't stop when it hits rough terrain, then this is the machine for you! SEEING IS BELIEVING.

Wagga River, NSW

2019 Brochure.indd 6



SPECIFICATIONS

Model: CM1401H Cutting Width: 975mm Cutting Height: 0 - 150mm Max. Speed: 13.2 km/h Min. Turn Radius: 1800mm Fuel Tank: 6.1L Gearbox: Selectable high & low ratio Transmission: HST continuously variable Axles: Ultra Tough Rear Axle Diff Lock: Selectable Positive Diff Lock

2WD Honda GX390 Engine.



Super tough shaft driven gearbox.



Easy cruise control style ground speed control.

CANYCOM

cut control.



Easy and convenient height of Forward and Reverse control.



NEW "Cyclone" air cleaner system.

BENEFITS

- Ultra low seat position creating more stability for hillside mowing
- · Low centre of gravity for amazing stability on slopes and rough terrain
- Shaft driven cutting deck
- Compact mowing width for maneuverability and access
- Tight turning radius for mowing around trees
- Selectable positive Diff Lock
- Comfortable ride and easy operation
- High and low ratio gearbox



CIVIX1402H ULTRA STABLE AND COMPACT, SHAFT DRIVEN MOWER FOR LONG GRASS & SMALL SHRUBS

The CMX1402H Razorback is a step up from the CM1401H, with the addition of a mechanical 4WD. A shaft driven cutting platform and Hirosaki blades (based on the metallurgy of the famous Samurai sword), mean this mower will go places. With a single cylinder Honda engine, this is a fantastic opportunity to get a 4WD mower at an affordable price. It will handle steep slopes with ease and eat its way through scrub and vegetation like no other mower! Explore what you once thought was impossible and go places your old mower couldn't! THE UNSTOPPABLE 4WD MOWER.

Crystal Creek, Northern NSW

2019 Brochure.indd 8



BENEFITS

- Ultra low seat position creating more stability for hillside mowing
- Low centre of gravity for amazing stability on slopes and rough terrain
- Ultra tough shaft drive for maximum torque and low maintenance
- Easy and safe control layout so anyone can operate
- Compact mowing width for maneuverability and access
- Tight turning radius for mowing around trees
- Diff lock for ultimate traction
- Comfortable ride and easy operation





Model: CMX1402H Cutting Width: 975mm Cutting Height: 0-150mm (21 heights) Max. Speed: 13.2 km/h Min. Turn Radius: 1800mm Fuel Tank: 6.1L Gearbox: Selectable high & low ratio Transmission: Dual Range Infinitely variable hydro -selectable 2WD or 4WD Axles: Full cast iron front & rear axle (like a compact tractor) Diff Lock: Selectable Positive Diff Lock



4WD Honda GX390 Engine.



Super tough shaft driven gearbox.



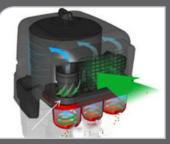
Easy cruise control style ground speed control.



Easy and convenient height of cut control.



Easy park brake/foot brake control.



NEW "Cyclone" air cleaner system.

CIVIX1808 BUILT TOUGH...DUAL RANGE + 4WD SHAFT DRIVE MOWER WITH 18HP VANGUARD

The CMX1808 Razorback 4WD has all the features you want on any All Terrain mower. At the heart of the Razorback 4WD transmission is a mechanical drive shaft that runs from the rear diff to the front axle which drives the front planetary hubs, giving you the ultimate torque at the front of the mower - similar to a conventional off-road 4WD vehicle. This puts the power where you need it on steep slopes and assists with steering in extreme conditions. The positive diff-lock increases the traction in challenging climbing conditions. This unit must be seen to be believed and is only out performed by its big Brother (CMX2106). Put it to the test and bring your scrub under control today.

THE ULTIMATE LAWN AND VEGETATION MOWER.

۲

Wagga Wagga, NSW



SPECIFICATIONS

Model: CMX1808 Cutting Width: 975mm Cutting Height: 0 – 150mm (21 Heights) Max. Speed: 13.8km/h Min. Turn Radius: 1800mm Fuel Tank: 20L Transmission: Dual Range Infinitely variable hydro (selectable 2WD or 4WD) Axles: Full Cast Front & Rear Axle (Like a compact tractor) Diff Lock: Selectable Positive Diff Lock

BENEFITS

- Dual range for increased pulling and climbing power
- No deck belt! Explore extreme terrain without the fear of breaking a belt
- Steering column adjustable for reach, length and angle
- Hour meter and grab handles
- Ultra tight turning circle
- Specialist Diff lock for traction (works just as well climbing & descending)
- Easy tool-less blade changing unique swinging & opening blade guard
- Shaft Driven cutting deck





4WD 18HP VANGUARD ENGINE.



SUPER TOUGH SHAFT DRIVEN GEARBOX WITH ADJUSTABLE DISCHARGE DECK.



FOOT PEDAL HEAL/TOE FORWARD REVERSE.



SHAFT DRIVEN 4WD.



DASH MOUNTED DIFF LOCK AND 4WD CONTROLS.

GRUNTIEST 4WD FOR MUD, CLIMBING, Long and short grass, Brush and Scrub

The CMX2106 Razorback is the ultimate extreme terrain mower! This unit has all the grunt, mowing ability and features that you would expect in a 4WD. With the extra horsepower and ground clearance, the impossible can now be reached with this model. Ever thought you could change a set of blades without tools? Almost every element of maintenance is that easy. Not only can you change blades without tools but the deck sides open, making maintenance a breeze. Make yourself comfortable and take control of the scrub with the adjustable steering column and low seat position to avoid obstacles. This 4WD ride on brush cutter is built for the harsh Australian conditions. You need to see it to believe what it is capable of! EXPLORE THE UNTHINKABLE.

CMX2106

Lismore Region, Northern NSW



BENEFITS

- Ultra low seat position to avoid obstacles
- Low centre of gravity for amazing stability on slopes and rough terrain
- Ultra tough shaft drive for strength and durability
- Easy and safe control layout for ease of operation
- Compact mowing width for maneuverability and access
- Tight turning radius of 1800mm
- Selectable 4WD & diff lock for ultimate traction (Works just as well climbing & descending)
- Easy tool-less blade changing with unique swinging & opening blade guard

SPECIFICATIONS

Model: CMX2106 Cutting Width: 975mm Cutting Height: 0 – 150mm (21 Heights) Max. Speed: 14km/h Min. Turn Radius: 1800mm Fuel Tank: 20L Transmission: Dual Range Infinitely Variable Hydro - Selectable 2WD or 4WD - charge pump with 7L hydro reservoir Axles: Full Cast Front & Rear Axle (Like a compact tractor) Diff Lock: Selectable Positive Diff Lock






Murwillumbah, NSW



21HP V-Twin Vanguard Engine.



Super tough shaft driven gearbox with adjustable discharge deck.



Easy cruise control style ground speed control.



Easy and convenient height of cut control.



Dash mounted Diff Lock/dual range 2WD/4WD controls.



Donaldson air cleaner with Cyclone Pre-cleaner.

Optional ACCESSORIES

For more information and accessories visit www.therazorback.com.au



A Rollover Protection System (ROPS), complete with a seat belt, is an optional accessory to improve operator protection in the case of accidental roll-overs and tip-overs. ROPS can be fitted to any model in the Razorback range.

The sun canopy is designed to give you protection from CANOPY the sun and heat while you're out all day! Can be easily fitted to any model in the Razorback range that is fitted with a ROPS.



The 12 Volt DC Electric Winch is designed to pull you out of difficult situations! 15M long, with a 4mm wire rope, it fits all models. This winch is designed to pull its own weight for recovery bog purpose only; not for towing, hauling or use as a crane. Only to be used in 60 second bursts.








FIRE EXTINGUISHER

RECOVERY WINCH





The Razorback WARRANTY

The Razorback warranty period is equal to 3 years or 1000 hours (whichever comes first). and warrants the original retail purchaser that the Razorback machine shall be free from defects in material and/or manufacturer's workmanship for the warranty period.

Warranty Repairs must be performed by authorised Razorback dealers, who are best able to determine the proper repair and warranty process.

For warranty claims to be honoured, the Razorback must be serviced according to the maintenance schedule as detailed in the owners manual. It is recommended that your servicing is performed by an authorised Razorback dealer.



Visit www.therazorback.com.au/warranty for more details

Customer Testimonials

This machine is amazing! There are not many places it couldn't go and I am still trying to find the operational limitations. It doesn't seem to have many!

RAZORBACK DEALER, **DURAL NSW**

The Razorback is awesome! I actually look forward to using it - I can't believe that mowing/ slashing can be so much fun - it is great to drive and gets into places that I had written off as always being an overgrown mess... All in all the best purchase I have made in a while!

RAZORBACK OWNER HILLDALE NSW

This is an excellent machine, very robust and well-engineered, and the blades are really strong! After hitting rocks it only needed minor dressing. Also has great stability on steep slopes...

UILT TOUGH

RAZORBACK OWNER INGLEWOOD SA



 Tough 	
 Long 	
 Brush 	

• Wet Rough Slopes Muddy Regrowth Lawn

 Tangled Vines



Acacia (Non Native) African Boxthorn American Rats Tail Grass Asparagus Fern Blackberry Camphor Laurel Cobblers Pea

Dutchman's Pipe Fireweed





Gorse Grader Grass Groundsel Kikuvu Grass Lantana





Molasses Grass Mother-Of-Millions Needle Grass Parramatta Grass Parthenium

Patterson's Curse Prickly Acacia Regrowth Prickly Pear Privet Regrowth Rats Tail Grass Tobacco Weed Tortured Willow Regrowth







SP	En		ሰላካ	
			U H	
		_	<u> </u>	

	Model	RAZORBACK CM1401H	RAZORBACK CMX1402H	RAZORBACK CMX1808	RAZORBACK CMX2106
	Manufacturer	Canycom - Japan	Canycom - Japan	Canycom - Japan	Canycom - Japan
- 1 ²	Engine Manufacturer/Model	2WD Honda GX390	4WD Honda GX390	4WD Vanguard	4WD Vanguard Cyclone Model
	Output/Horsepower	11.7HP (8.7 KW)	11.7HP (8.7 KW)	18.3HP (13.4 KW)	21HP (15.6 KW)
	Displacement (cc)	389	389	653	653
<u>.</u>	Torque	26.5 Nm	26.5 Nm	43.3 Nm	45.6 Nm
	Fuel type	Petrol	Petrol	Petrol	Petrol
	Fuel capacity (L)	6.1	6.1	20	20
	Ground speed (Km/hr)	13.2	13.2	13.8	14
	Transmission	Continuously variable High 0-13.2 Low 0-7.4	Continuously variable High 0-13.2 Low 0-7.4	Continuously variable High: 0 - 12.8 Low: 0 - 7.2	Continuously variable High: 0 - 13.8 Low: 0 - 7.7
	-inal drive	2wd heavy duty dual range w. positive diff lock	Selectable 4wd heavy duty dual range w. positive diff lock	Selectable 4wd heavy duty dual range w. positive diff lock	Selectable 4wd heavy duty dual range w. positive diff lock
	Brakes - (F) front (R) rear	Enclosed internally expanding automotive style (R)	Enclosed internally expanding automotive style (F/R)	Enclosed internally expanding automotive style (F/R)	Enclosed internally expanding automotive style (F/R)
	Steering				
	Turning radius (mm) Inside	1800	1800	1800	1800
2	Operator seating height (mm)	435	435	435	455
	_ights	Front	Front	Front	Front & Rear
	Narranty*	3 Years / 1000 Hours	3 Years / 1000 Hours	3 Years / 1000 Hours	3 Years / 1000 Hours
· _	Neight (kg) - fuel tank full	320	340	360	450
	Overall dimensions (cm)	1980L x 1020W x 900H	1980L x 1020W x 900H	1997L x 1020W x 885H	1997L x 1020W x 905H
	Cutting height (mm)	0-150	0-150	0-150	0-150
	Cutting width (mm)	975	975	975	975
	Gradeability/Stability	15°/30°	25°/30°	25°/30°	25°/30°
	Blade system**	Bolt on swing blades	Bolt on swing blades	Tool-less Easy Change - Swing Blade	Tool-less Easy Change - Swing Blade
	Orive system	Shaft Drive	Shaft Drive	Shaft Drive	Shaft Drive

BOOK A FREE DEMO ON YOUR PROPERTY TODAY



Call us on **1800 088 567** Visit **www.therazorback.com.au**



razorbackbrushcutters

* Refer to website for more details on our warranty. ** Refer to website for blade options. Ask us about our additional options and accessories.

We reserve the right to change or update this information without notice.